[13748] 577(0) 43(0)[[] 5 5 5 5 5



Nacho Ordinary Book Family Fiesta

Dear Parents,

This kit includes items to help you plan a family night focused on the Bible. This fiesta-themed family night will have your family talking about the importance of the Bible while having some fun too!

This kit is yours. Take it and use it to fit your family. Set aside one night to use this kit (next Wednesday is Cinco de Mayo!) or keep the fun and discussion going all month long. Consider having your favorite Mexican food and use the discussion questions while you enjoy your meal! Our prayer is that by using this kit, your family will not only enjoy some fun quality time but engage in conversation about why the Bible is important to our lives. The Bible is "nacho ordinary book!"

Included in this kit:

- Coloring sheets
- Discussion Cards
- Books of Bible Cards
- Chips & Dip Board Game

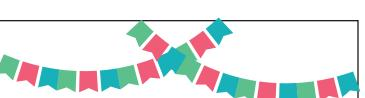
We would love to see pictures of your family's Nacho Ordinary Book Family Fiesta. Email them to me at kbrent@tbclife.net or post them on social media and tag @tbclifechildren.

If you have any questions, let me know! Have fun and enjoy your "nacho" average family night!

Kelli Brent Next Generation Director







the Bible?

Let's Taco 'bout...

Who is your favorite person in the Bible besides Jesus?





What is something you have learned from the Bible?



HOW TO PLAY: GUACAMOLE!

Spread the cards face down. Take turns picking a card. Tell if the card is in the New Testament or Old Testament. If you are correct, keep the card and the next person draws. Keep taking turns. If you draw a Guacamole! card you have to put all of your cards back in the pile. Set a timer and when the timer goes off, the person with the most cards wins.

Variations for the card you draw:

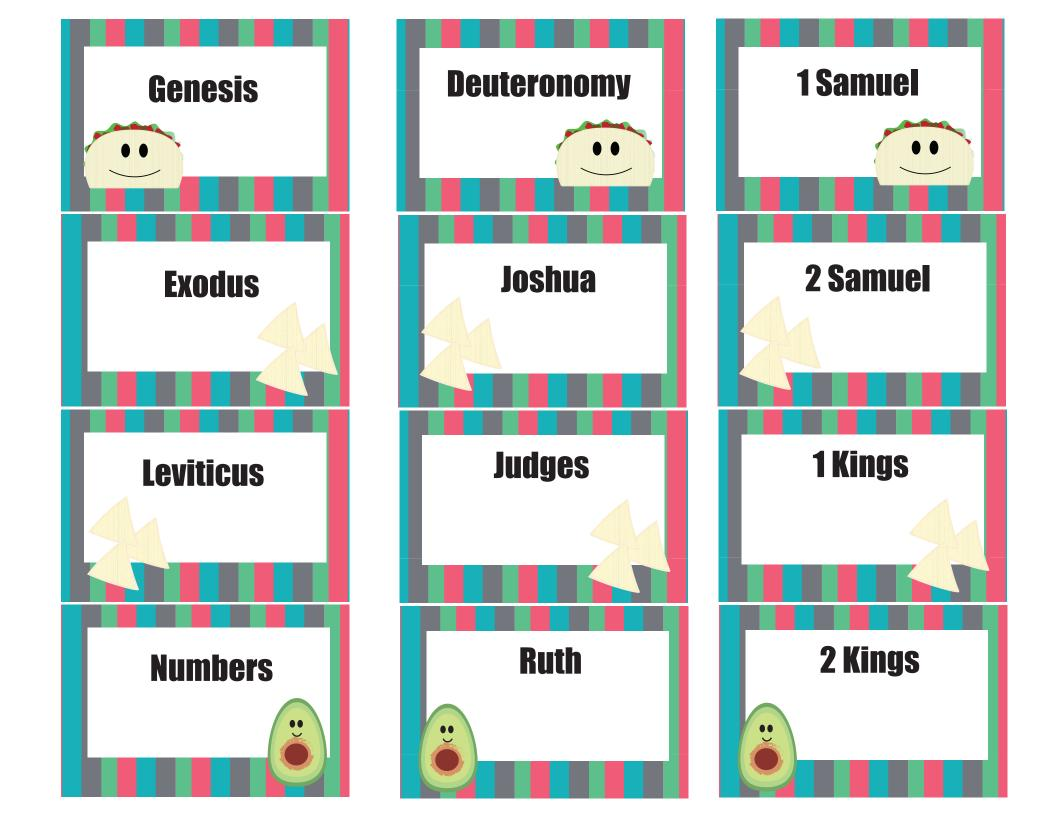
- -Name the Bible book before the book on the card
- -Name the Bible book after the book on the card
- -Name BOTH the book before & after
- -Tell what division the book is found in (prophets, law, history, poetry, letters, prophecy, etc.)

Other ways to use your Guacamole books of the Bible cards:

Sword Drills - Place the cards in a container. Draw one card out and everyone races to see who can find it in their Bible the fastest or see if you can beat a certain time.

Nacho Smash - Lay cards out on the table face up. (You might just use part of the cards). Give each person a flyswatter. (You can have everyone play at once or two people at a time.) Call out a fact about a card (i.e. this book is right before Mark). You can also call out something that would have more than one answer (i.e. one of the Gospels). The first player to hit the correct card gets a point.

Books in Order - Mix up the books and see how fast you can put them in order.

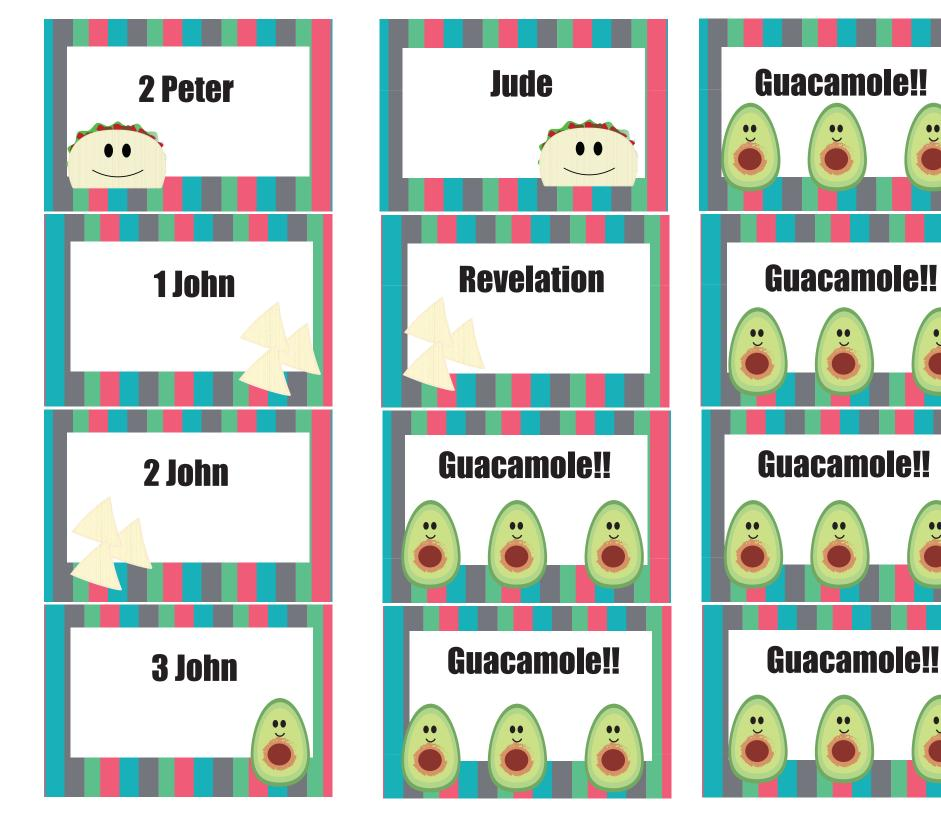












BOOKS OF THE BIBLE

Old Testament

Law
Genesis
Exodus
Leviticus
Numbers

Deuteronomy

History

Joshua Judges Ruth

- 1 Samuel
- 2 Samuel
- 1 Kings2 Kings
- 1 Chronicles
- 2 Chronicles

Ezra Nehemiah Esther

Poetry

Job Psalms

Proverbs

Ecclesiastes

Song of Solomon

Major

Prophets

lsaiah Teremiah

Lamentations

Ezekiel

Daniel

Nacho

Minor Prophets

Hosea Toel

Amos

Obadiah

Jonah Micah

Nahum

Habakkuk

Zephaniah

Haggai

Zechariah

Malachi

Book New Testament

Ord inar

Gospels

Matthew

Mark

Luke

John

History Acts

Paul's

Letters

Romans

- 1 Corinthians
- 2 Corinthians

Galatians

Ephesians

Philippians

Colossians

- 1 Thessalonians
- 2 Thessalonians
 - 1 Timothy
 - 2 Timothy

Philemon

General


Letters Hebrews


James

1 Peter

- 2 Peter
- 1 John
- 2 John
- 3 John Jude

Prophecy Revelation





HOW TO PLAY: CHIPS & DIP BOARD GAME

Each player will need a game marker. You can use erasers, pompoms, legos, or any small item. You will also need a dice.

This game plays similar to the classic Chutes and Ladders game. On your turn, roll the dice and move that many spaces. If you land on a square with a book of the Bible, tell the other players if that book is in the New Testament or Old Testament. If you land on a square at the bottom of a chip trail, climb the chip trail to the square at the top. If you land on a square at the top of a cheese dip slide, slide your marker back down to the bottom of the cheese dip slide. The first player to the end of the board wins.

Variations: Name the Bible book before the book on the square, name the Bible book after the book on the card, or tell what division the book belongs to (prophets, law, history, poetry, letters, prophecy, etc.)

Chips & Dip

60	59	58	57	56	55
WER!	Jeremiah		Leviticus	Nahum	
MINNER!				4	
49	50	51	? James		54
Malachi	2 Corinthians	Amos			Philemon
\rightarrow	Corminatio			2 Samuel	T
48	47	46	Luke	44	43
Habakkuk	Hosea			Obadiah	
T		Job			
37	38	39	40	41	
		Hebrews			
			Daniel		Ephesians
36	35	34	33	32	31
	John			Numbers	1 Peter
✓ Ezra					
25	26	27	28	29	30
Zephaniah	Matthew	Ruth		Philippians	Joshua
<u> </u>					
24	23	22	21	20	19
Revelation	Micah	2 John		Acts	Psalms
\uparrow	Micali		Esther	1	
13	14	15	16	17	18
Proverbs		Deuteronomy		Romans	
—					
12	11	10		8	7
Galatians	Exodus			Judges	1 Timothy
		Mark		uagvo	←
1	2	3	4	5	6
Genesis		Colossians	Isaiah	Jude	Jonah

START